Unequal Burden: Social and Health Disparities in Minority Women in Alabama

Satellite Conference and Live Webcast Thursday, May 13, 2010 2:00 - 4:00 p.m. Central Time

Produced by the Alabama Department of Public Health Video Communications and Distance Learning Division

Faculty

Monica L. Baskin, PhD Associate Professor Division of Preventive Medicine University of Alabama at Birmingham

What is Social Disparity?

 Social disparity refers to systematic differences in levels of underlying social advantage or position in a social

What is Social Disparity?

 In the US, social advantage or position is most often reflected by economic resources, occupation, education, racial/ethnic group, gender, sexual orientation, and other characteristics associated with greater resources, influence, prestige, and social inclusion

What Is Health Disparity?

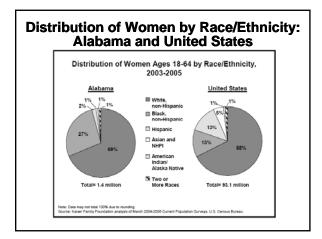
 Health disparity is a difference whereby socially disadvantaged groups - such as the poor, racial/ethnic minorities, etc. systematically experience worse health or greater health risks than the rest of the population

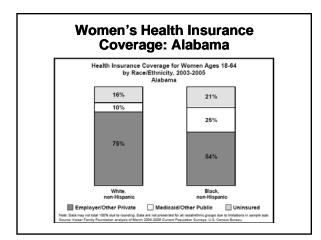
What Is Health Disparity?

 Pursuing health equity means elimination of such health disparities/inequalities

1

	Alabama	United States
Women with High Blood Pressure, 2007	33%	27%
Women with Arthritis, 2007	38%	31%
Women who Visited the Dentist in the Past Year, 2006	69%	72%
Teen Birth Rate Per 1,000 Population Ages 15-19, 2006	54	42
Preterm Births as a Percent of All Births, 2006	17	13
Infant Mortality Rate (Per 1,000 Live Births), 2003-2005	9	7
Overweight and Obesity Rates for Women, 2007	73%	52%
Number of Heart Disease Deaths Per 100,000 Pop., 2005	222	172
Number of Diabetes Deaths Per 100,000 Pop., 2005	26	22



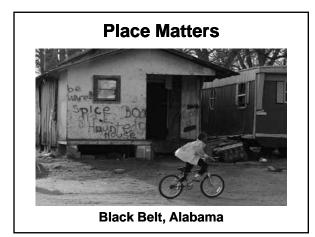


	ALABAMA						
Health Status	All Women in the United States	All Women	NH White	NH Black	Hispanic	Asian and NHPI	Al and AN
Fair or poor health status (%)	12.8	14.3	12.0	21.2	-	-	
Diabetes (%)	4.2	5.4	4.3	7.8	-	-	-
Cardiovascular Disease (%)	3.2	4.4	4.6	3.6		-	
Obesity (BMI <u>≥</u> 30) (%)	22.7	28.4	23.6	43.0		-	-
Cancer mortality rate (per 100,000)	162.2	164.8	161.3	179.3	53.4	73.1	73.6
New AIDS cases (rate per 100,000)	9.4	7.8	2.1	23.4	6.6	6.0	0.0

Access and Utilization							
				ALA	BAMA		
Health Care Access and Utilization	All Women in the United States	All Women	NH White	NH Black	Hispanic	Asian and NHPI	Al and AN
No personal doctor/health care provider (%)	17.5	16.4	15.4	19.0	-	-	
No doctor visit in the past year due to cost (%)	17.5	23.0	20.8	27.8	-	-	-
Late initiation of or no prenatal care (%)	16.2	16.3	10.0	24.5	46.9	12.6	18.6
No dental check-up in the past two years (%)	28.7	28.5	25.8	34.1	-	-	-
No health insurance (%)	17.7	18.1	15.8	21.0	-	-	-

Social Determinants of Women's Health


				ALA	BAMA		
Social Determinant	All Women in the United States	All Women	NH White	NH Black	Hispanic	Asian and NHPI	Al and AN
Women living in poverty (%)	16.4	21.0	15.1	35.0	-	-	
Median household income (\$)	45,000	38,200	49,460	20,000	-	-	
Women without a HS diploma (%)	12.4	13.3	12.0	16.5	-	-	
Women in female- headed households with children (%)	22.1	25.5	14.5	49.5	-	-	-
Gender wage gap (compare to White men working full-time, year round) (%)	69.2	69.4	76.2	55.8	-	-	-



	Lowndes County	Shelby County	
Low birthrate	12.4%	8.0%	
Single-parent households	15%	7%	
Children in poverty	43%	9%	
Access to healthy foods	20%	53%	
Violent crime rate	435	127	

	Lowndes County	Shelby County		
Binge drinking	16%	11%		
Chlamydia rate	1,097	127		
Teen birth rate	72	30		
High school graduation	47%	84%		
Motor vehicle crash death rate	51	18		

Place Matters				
	Lowndes County	Shelby County		
Adult obesity	40%	28%		
College degrees	12%	39%		
Unemployment	10%	3%		
Primary care provider rate	16	123		
Hospice use	28%	45%		



UAB Minority Health and Health Disparities Research Center (MHRC)

• The MHRC is a comprehensive research, education, and outreach center focused on eliminating the health disparities of racial and ethnic minorities and underserved populations locally, regionally, and nationally

UAB Minority Health and Health Disparities Research Center (MHRC)

- This mission of advancing health equity is achieved through:
 - State-of-the-Art Research
 - Training and Career Development
 - Community Outreach
 - Dissemination of Information

MHRC Research Program

Goals

 Stimulate interdisciplinary research to understand the underlying causes of health disparities and test innovative interventions to eliminate them

MHRC Research Program

- Goals
 - Leverage and expand available resources to help MHRC members compete effectively for external funding in health disparities research
 - Disseminate evidence-based interventions to clinicians and communities

<section-header><section-header>

Eliminating Health Disparities: Delivery to Delivery

- Understanding and addressing the root causes of health disparities requires an interdisciplinary approach:
 - Biologic
- -System
- -Socioeconomic -Policy
- Behavioral

MHRC Training Program

- Goals
- Provide training and career development opportunities for minority students and investigators
- Train and develop a cadre of investigators with expertise in health disparities research

MHRC Training Program



Through partnerships with historically black colleges and universities, the MHRC has built a pipeline of minority scholars and healthcare professionals.

MHRC Community Outreach Program

• Goals

- Serve as the link between UAB and the surrounding communities
- Expand the existing partnerships with minority communities and organizations, health care providers, state agencies, and grassroots groups

MHRC Community Outreach Program

- Goals
 - Implement health education and promotion programs in low-income communities
 - Develop healthy communities from within by empowering people to prevent disease and stay healthy

MHRC Community Outreach Program

 Building Healthy Communities has served more than 11,000 people in 12 Alabama counties and 8 Birmingham communities through health screenings, health talking circles, neighborhood events, and programs for nutrition and physical activity



WALK

WALK is a communitybased program for physical exercise accessible to low-income people, has more than 3,000 participants organized in teams

Healthy Happy Kids




• Healthy Happy Kids is an afterschool program for nutrition and physical activity, has served more than 500 children in 9 schools in the Greater Birmingham area



Recruitment and Retention

- Assist with recruitment and retention of minority participants into research studies
- Train volunteers as patient navigators and community health leaders



Philanthropic Fundraising



 Casino Royale, the annual fundraising event of the Minority Health Young Professionals Board, is held in June and benefits the Healthy Happy Kids program

